BH-TEDS Process (SmartCare)

Refresher Training



Training Session Details

- This **Zoom** training session is being recorded and will be posted on the intranet.
- Audio: You need headphones or speakers to hear us, but you will all be muted during the meeting. Adjust your audio volume either in Windows or on your headphones.
- **Q&A**: Ask a question by typing it into Chat. We will monitor the Chat and may answer your question as part of that topic, or hold it until the Q&A at the end of the session.



Training Session Agenda

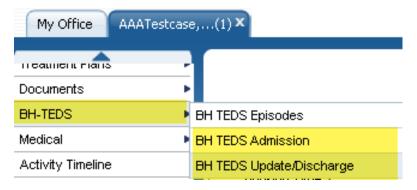
- 1. BH-TEDS History and Importance
- 2. Understanding BH-TEDS Episodes
- 3. Special Cases
- 4. Correct BH-TEDS Process
- 5. Common Issues with Process and Field Entry
- 6. Q & A



What is **BH-TEDS**?

<u>**B**</u>ehavioral <u>**H**</u>ealth <u>**T**</u>reatment <u>**E**</u>pisode <u>**D**</u>ata <u>**S**</u>et

- Snapshots of an individual's situation over the course of their care.
- This data gets collected at:
 - Initial assessment/service (BH-TEDS Admission) and
 - Annually (BH-TEDS Update) as long as the client is receiving services, and
 - At discharge from the agency (BH-TEDS Discharge)
- Entered into SmartCare:





BH-TEDS History

Since implementation on 10/1/2015, the State made numerous changes to the process and requirements for BH-TEDS, which has led to some confusion.

The good news is that now the process is much simpler!





Why is BH-TEDS Important?

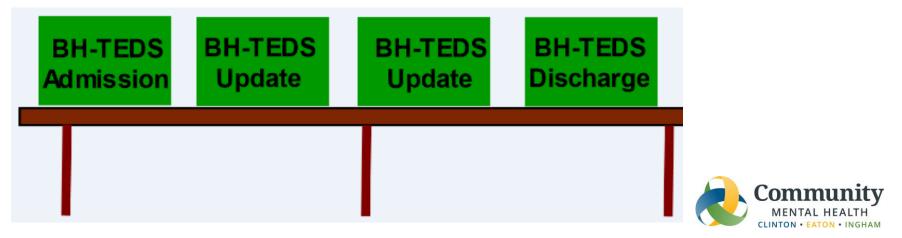
- BH-TEDS is a State and Federal requirement.
- CMHA-CEI is required to submit BH-TEDS records for at least **95%** of clients we serve.
- The state actuary is beginning to use BH-TEDS documents to set rates for services.



It's Important to Understand the BH-TEDS Process

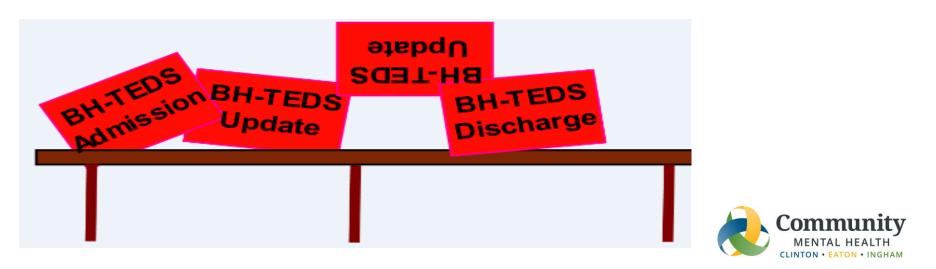
When there are no issues with BH-TEDS documents they are submitted to the State timely, like a smooth conveyor belt.

They are counted towards our 95% contractual requirement and can be used by the State for analysis and possibly rate-setting.



But...

Any issue with a BH-TEDS Admission or Discharge document stops the conveyor belt and no subsequent documents can be submitted to the State until the problem document is corrected. This may happen even when a document is completed without receiving validation messages.



BH-TEDS Episodes

A BH-TEDS episode covers all services provided between the BH-TEDS Admission and the BH-TEDS Discharge. The Admit and Discharge are like the bookends for the client's episode of care, with services as *books* in between.





BH-TEDS Episodes (cont'd)

A client may be seen in different programs during treatment. Those services are all covered under one episode.



The only exception is State Inpatient – that requires a separate BH-TEDS episode.



BH-TEDS Episode Status

- An Episode is **Open** if there is a BH-TEDS Admission, but no Completed BH-TEDS Discharge linked to that Admission.
- An Episode is Closed if there is a BH-TEDS Admission and a Completed BH-TEDS Discharge linked to that Admission.
- The BH-TEDS Episode List Page identifies the status:

BH-TEDS	BH TEDS Episodes	h				
Medical	BH TEDS Admission		I			
Activity Timeline	BH TEDS Update/Dis	Episode Id	<u>Episode</u>	Record Type	Service Area	Effective Date
		3632437	Open	MH Admission	Initial	09/29/2017
		3531613	Closed	MH Admission	Initial	06/07/2017 🧹
		2476554		Discharge	Initial	11/03/2017
			Closed	MH Admission	Assessment Only	04/01/2017 🤍
				Discharge	Assessment Only	04/03/2017



BH-TEDS Episodes are Key

- A client should **NEVER*** have more than one open episode at a time.
- BH-TEDS episodes can **NEVER*** overlap.



 Once a BH-TEDS Discharge is completed, that episode is CLOSED and no Update should be entered.

*The only exception is when one of the episodes is for State Inpatient.



BH-TEDS Process – Special Cases

It's important to note the circumstances when we would not follow the standard process.

COFR (County of Financial Responsibility)

- We *must* enter BH-TEDS records for Expense COFR clients (CEI pays for the services that another CMH provides).
- We must *not* enter BH-TEDS records for Revenue COFR clients (CEI provides the services for which another CMH is financially responsible).



Special Cases (cont'd):

Crisis Only

- When a crisis service is provided for a client who does not have an open BH-TEDS Episode, the BH-TEDS Admission Document should be entered with a Service Type of '**Q record Crisis Contact**.' This is considered a stand-alone BH-TEDS *Event* and no Updates or Discharges are allowed and the Episode is considered Closed.
- If the client receives another crisis service within two weeks of a Q-Record, another Q-Record is allowed, but not necessary.



Special Cases (cont'd):

Assessment Only

- Use when a client is assessed for services and does not qualify, or opts out without receiving a service.
- If Service Type = 'Assessment Only' or if Type of Treatment Service Setting = 'MH individual receiving assessment, evaluation, or screening only', it means that the client will ONLY receive an Assessment and no other services. A BH-TEDS Discharge is required for the end date / time of the assessment.

Special Cases (cont.)

State Inpatient

 This is the only time where a new BH-TEDS episode needs to be created, even if a client already has an open episode.

Substance Abuse Services

 Many services in the SAS programs are reported by MSHN, not CMHA-CEI. For those services, the BH-TEDS records are entered into a different system. However, if a SAS client receives **any** other service for which CMHA-CEI is responsible for reporting, a BH-TEDS record is also required in SmartCare.

Regular BH-TEDS Process

- Client assessed for services Complete a BH-TEDS
 Admission document (start of BH-TEDS episode)
- 2. During treatment: Client receives services in multiple programs, enrollments are opened and closed, etc. Nothing needed for BH-TEDS.
- 3. At Annual Assessment **Complete a BH-TEDS Update document** (fields are updated at this time)
- At Discharge from Agency Complete a BH-TEDS
 Discharge document (fields are updated at this time, closes the BH-TEDS episode)
- Client returns for services Complete a new BH-TEDS Admission document (start of new BH-TEDS episode)



Before Creating BH-TEDS Docs...

- A red BH flag BH means that action is required— Either the client is missing a BH-TEDS Admission, or there is an Assessment Only Admission and no Discharge.
- Before creating a new BH-TEDS Admission document, check the BH-TEDS Episodes screen to make sure that there is not already an open BH-TEDS episode.
- When adding a BH-TEDS record retroactively, make sure that the date covers all services for the client and doesn't overlap with any other BH-TEDS episodes.



Most Frequent Process Issues

- A new Admission document is entered when there is already an open BH-TEDS episode.
- A BH-TEDS Admission document is created instead of an Update.
- A Discharge Document is created prematurely.
- An Update Document is completed for a closed BH-TEDS episode.
- The BH-TEDS Field Entry Guide is not followed.



Assessment-Only Process Issues

- When Service Type = 'Assessment Only', the client should:
 - Have *not* received other services, and
 - Have a corresponding BH-TEDS Discharge document to close the Assessment Only BH-TEDS episode.
- If client is receiving services and has an Assessment Only BH-TEDS Admission document, edit the document and change the service type to `Initial.'



Frequent Field Entry Problems

- If SSN displays as 999###### or 000###### Select either "Refused to Provide SSN" or "N/A-Does not have SSN."
- When the Full Record Exception Field is 'No' Do not select 'Not Collected – Full Record Exception' for any field.
- LOCUS Scores may not be updated from most recent LOCUS document or Assessment.



Frequent Field Entry Problems cont.

- Integrated SUD and MH Treatment, Substance Use History, and Dx fields all work together.
 - If there is a SUD Dx on the Dx tab, then there MUST be at least one substance indicated in the SUD History section and Integrated SUD MH Treatment MUST be 'Co-occurring not receiving integrated care.'
 - If there is NO SUD Dx on the Dx tab, then there CANNOT be any substances listed in SUD History and Integrated SUD MH Treatment MUST be 'No – Not Co-Occurring.'

Frequent Field Entry Problems cont.

- *MI/SED Designation* and *Detailed SMI/SED Status* fields work together.
 - If MI/SED Designation field = `No' then Detailed SMI/SED Status field CANNOT = `SMI' or `SED'
 - If MI/SED Designation field = 'Not Evaluated' then Detailed SMI/SED Status field CANNOT = 'SMI', 'SED', or 'Neither SMI or SED'
 - MI/SED cannot = `Not Evaluated' on any BH-TEDS Update/Discharge document



Frequent Field Entry Problems cont.

- *Employment* and *Income* Fields work together, even for clients < 16 years old.
 - `Total Annual Income' is usually based on household income, not that of the child.
 - `Employment Status' is based on the child, MUST be `N/A individual is under 16 years of age'
 - Minimum Wage' is based on the child, MUST be 'Individual is Not Working.'



Resources

Please see the BH-TEDS User Guides and Field Entry Guides on the Intranet:

IS Information/Streamline Smartcare/User Manuals

Current location: /IS Information/Streamline Smartcare/User Manuals

Sort By: Name | Date

Folders:

- Files:
 - BH TEDS Field Entry Guide FY19 Updated
 - 🔁 🛛 <u>BH TEDS Field Entry Guide FY20 CRISIS ONLY</u>
 - 🔁 <u>BH TEDS Field Entry Guide FY20 Non-Crisis Only</u>
 - BH-TEDS FY20 Crisis Only Q Record Process
 - BH-TEDS FY20 Process Changes
 - 🔁 BH-TEDS FY20 Transition Guide and FAQ
 - 🔁 <u>BH-TEDS User Guide FY20</u>

- (PDF Acrobat Reader) 10/4/2019
- (PDF Acrobat Reader) 4/2/2020
- (PDF Acrobat Reader) 4/2/2020
- (PDF Acrobat Reader) 9/25/2019
- . (PDF - Acrobat Reader) 9/26/2019
- (PDF Acrobat Reader) 10/4/2019
- (PDF Acrobat Reader) 7/28/2020



FAQ

Q. What if I wasn't able to collect some fields from the client?

A. The State suggests we make our best guess if we weren't able to collect a field. E.g. For Yes/No questions, if you can't answer 'Yes' with certainty, then select 'No.' The clinician working with the client should be the one making these best guesses.

Q. To make a change, should I Edit the Admission or create an Update Document?

A. If a field was entered *incorrectly* in the Admission, edit the document to correct. (Except: When an HSW client has an incorrect value in the Living Arrangements field, you should complete an Update document.)

If the status of a field changes, this can be captured at the time of the annual Update. When completing an Update, you must *review every field and make all appropriate updates*.





Please send additional BH-TEDS questions to ISBA@ceicmh.org



